BASICS

Basics of Anesthesia, Surgery & Intensive care in Clinical Scenario









AUGUST 27-28TH 2019

"BASICS" is a training aimed at Providing comprehensive clinical skill orientation to all working Dental Surgeons.

The aim is to train them in "Basics" life saving skills, essential clinical procedures and to give awareness on important, emergency life saving drugs.

Venue: SIMULATION LAB, SMART LAB, GSL MEDICAL COLLEGE, Rajahmundry, AP state.



Day 1 (SMART LAB)

TIME	LECTURES
08.00 - 09.00am	Scrubbing, Gowning, Draping, Preparation
	& Theatre Etiquette
	Introduction and Demonstration
9.00 - 10.00 am	Airway
	Introduction, Anatomical Considerations,
	Demonstration
10.00 - 11.00 am	Tracheostomy and management
	considerations

Day 2 (SMART LAB)

TIME	LECTURES
08.00 - 09.00 am	Circulation, circulatory pathways & vascular access. Introduction, anatomical considerations and demonstration.
09.00 - 10.00 am	Suturing and Knoting-1 (Hand knots, Instrument knots, Simple Interrupted Sutures Simple Continuous Sutures)
10.30-12.00 am	Suturing and Knoting-2 (Continuous Locked Sutures, Horizontal Mattress Sutures, Vertical Mattress sutures, Subcutaneous Sutures)

Day 1 (SMART LAB)

TIME	HANDS ON
11.00 am-01.00 pm	OT Etiquette
2.00 pm -3.30 pm	Artificial Ventilation (Basic concepts, Oxygen cylinders, Oro- pharyngeal airway, Needle insufflation, Jet insufflation, Pocket mask, AMBU)
3.30pm.5.00pm	Tracheostomy (Including nebulization, Laryngeal mask airway and Sub- mental intubation)

Day 2 (SMART LAB)

TIME	HANDS ON	
12.00 - 01.00 pm	Circulation, circulatory pathways & vascular access. Introduction, anatomical considerations and demonstration.	
02.00 - 3.30 pm	Suturing and Knoting-1 (Hand knots, Instrument knots, Simple Interrupted Sutures Simple Continuous Sutures)	
03.30 - 05.00pm	Suturing and Knoting-2 (Continuous Locked Sutures, Horizontal Mattress Sutures, Vertical Mattress sutures, Subcutaneous Sutures)	
05.00 - 05.30pm	EXAM	

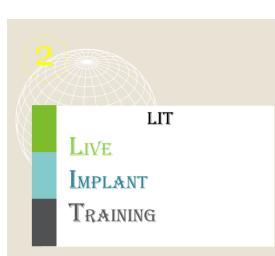




WHY US???

✓ Individual Styrofoam jaws provided to each participant for hands on programme in order to gain precision, control and perfection.





where theory becomes reality!!!




- ✓ GSL Dental College and Hospital proudly announces Implantology Fellowship Program in association with ICOI
- ✓ The only college with a recognized center in AP and Telangana that is in memorandum of understanding (MOU) with International Congress of Oral Implantology (ICOI)





GSL Dental College & Hospital



COURSES AVAILABLE

- 05 Implant Programme
- 10 Implant Programme
- 10 Implant Advanced Course *

*ADVANCED COURSE INCLUDES

- ✓ BONE GRAFTING
- ✓ PLATELET RICH FIBRIN (PRF)
- ✓ RIDGE SPLIT
- ✓ OSSEODENSIFICATION
- ✓ SINUS LIFT
- ✓ GUIDED BONE REGENERATION (GBR)



1st MODULE: INTRODUCTION & LECTURES

- ✤ DAY 1: (4Hrs)
 - Scope of Oral Implantology
 - Armamentarium
 - Basic bone anatomy
 - Systemic conditions in Implantology
- DAY 2: (4Hrs)
 - Soft tissue biotypes
 - Diagnosis and treatment planning
 - Types of Implants & Implant selection
 - Drilling protocol

2nd MODULE: PRE-SURGICAL PHASE (8Hrs)

- CBCT evaluation
- Hands-on on Styrofoam jaws

3^{ed} MODULE: PATIENT SELECTION & EVALUATION (8Hrs)

- Selection of patient
- Diagnostic impressions
- ➢ CBCT
- Sterilization protocols

4th MODULE: SURGICAL PHASE I

- (8Hrs)
 - Evaluating systemic health of the patient
 - Delivery of local anaesthesia
 - Isolation protocol
 - Live demonstration of implant placement on patient

5th MODULE: SURGICAL PHASE II (8Hrs)

✤ LECTURE:

- Types of healing abutment
- Emergence profile
- Correlation b/w Gingival
 Biotype & Healing abutment
- Live demo of 2nd Phase Surgery

6th MODULE: PRE-PROSTHETIC PHASE (8Hrs)

- Implant prosthesis
- Impression making
- Selection of abutments
- Demonstration of impression

7th MODULE: (8Hrs)

- Lecture on implant occlusion
- Cementation/screwing of prosthesis
- Implant failure & complications





- Successfully running under graduate laser program from past few years.
- The applications of laser in different clinical scenarios are taught in this course.
- Participants can work on patients using lasers.

LASERS


Laser dentistry can improve the precision of your treatment while minimizing pain, treatment time and recovery time.

Laser based practice has become mainstream now a days.

Patients are also getting aware about this mode of treatment. Some of them insist on getting Laser treatments.







Learning Outcomes

- ✓ By the end of the course participants should:
- ✓ have improved their core knowledge in laser use in dentistry and refined their practical skills
- ✓ have an understanding of laser physics, emission modes, and how different laser wavelengths interact with various target tissues in order to deliver the optimal outcome
- ✓ have an understanding of the advantages of laser applications in dentistry in comparison to the conventional methods
- ✓ have an understanding of the health and safety regulations in using laser in your daily practice

Module-1 (10Hrs)

- ✓ Introduction.
- ✓ Laser physics.
- Emission modes and types of lasers.
- ✓ Laser wavelengths in dentistry and their applications.
- ✓ Types of lasers.
- ✓ Laser-tissue interaction.
- Photobiomodulation (low level laser therapy)
- ✓ Laser safety.
- ✓ Hands-on on tomatoes and chicken leg
- Each participant should do minimum one minor periodontal surgical procedure using laser.

Module-2 (10Hrs)

- ✓ Laser use in hard-tissue management
- ✓ Optimal laser wavelengths and power parameters relative to absorption phenomena in oral hard tissue
- ✓ Laser interaction with dental caries, enamel, dentine, cementum
- ✓ Laser-assisted restorative therapy
- ✓ Practical session: laser-hard tissue interaction and its application on extracted teeth

